











# **Model Number**

### GLV18-55-S/25/102/115

Retroreflective sensor with 2 m fixed cable

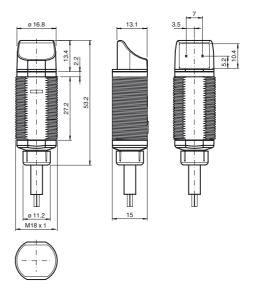
## **Features**

- Efficient Line in a short M18 plastic housing for standard applications
- Very high detection range
- 4 LEDs indicator for 360° visibility
- Optimized potentiometer design for a clear control button layout in the application
- Sidelookerversion
- DC voltage version

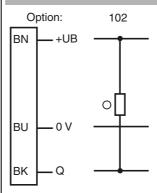
# **Product information**

The GLV/GLK18 series sensors help improve the efficiency of machines and systems. The design of the M18 plastic housing, the connection technology, and sensor properties are highly standardized. Concentrating on the key sensor requirements has produced a robust and reliable product series for DC and AC/DC voltage systems without any overengineering. The mounting set included in the scope of delivery and the optimized potentiometer design ensure fast assembly and easy configuration.

## **Dimensions**

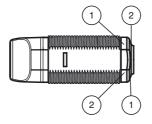


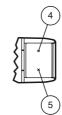
## **Electrical connection**



- O = Light on
- = Dark on

# Indicators/operating means





1	Operating display	green
2	Signal display	yellow
4	Emitter	
5	Receiver	

### **Technical data General specifications** Effective detection range 0 ... 3.5 m Reflector distance 0.05 ... 3.5 m Threshold detection range 4.5 m Reference target reflector C110-2 LFD Light source Light type modulated visible red light, 640 nm Polarization filter approx. 160 mm at 4.5 m Diameter of the light spot Angle of divergence approx. 2 Optical face lateral Ambient light limit 30000 Lux Functional safety related parameters $\mathsf{MTTF}_\mathsf{d}$ 920 a Mission Time (T<sub>M</sub>) 20 a Diagnostic Coverage (DC) 0 % Indicators/operating means Operation indicator LED green, statically lit Power on LED yellow: lights up when receiving the light beam ; flashes Function indicator when falling short of the stability control; OFF when light beam is interrupted **Electrical specifications** Operating voltage 10 ... 30 V DC $U_{\mathsf{B}}$ No-load supply current < 20 mA Output Switching type 1 NPN, short-circuit protected open collector Signal output Switching voltage max. 30 V DC max. 100 mA Switching current Voltage drop ≤ 1.5 V DC Switching frequency f 500 Hz ≤ 1 ms Response time Conformity Product standard EN 60947-5-2 **Ambient conditions** Ambient temperature -25 ... 60 °C (-13 ... 140 °F) -40 ... 70 °C (-40 ... 158 °F) Storage temperature **Mechanical specifications** IP67 Degree of protection Connection 2 m fixed cable Material Housing

# Approvals and certificates

Optical face

Cable

Mass

Protection class II, rated insulation voltage ≤ 250 V AC with pollution degree 1-

**PMMA** 

approx. 75 g

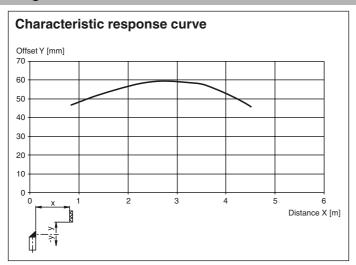
PVC

2 according to IEC 60664-1

**UL** approval cULus Listed, Class 2 Power Source

CCC approval CCC approval / marking not required for products rated ≤36 V

# **Curves/Diagrams**



### Accessories

### CPZ18B03

Mounting Bracket with swivel nut

### **BF 18**

Mounting flange, 18 mm

### **BF 18-F**

Plastic mounting adapter, 18 mm

Universal mounting bracket for cylindrical sensors with a diameter of 5 ... 30 mm

Other suitable accessories can be found at www.pepperl-fuchs.com