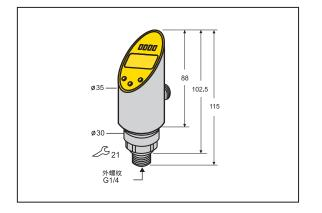
# SE Pressure Sensor

## SEBM-1/4GA-APN8D-SC



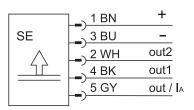


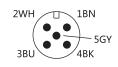
#### Technical parameter

#### Electrical parameter

Operating Voltage	1830VDC
No-load current	≤50mA
Pressure range	025bar
Output type	420mA+2xPNP/NPN
Voltage drop (le)	≤2V
Accuracy switching output	0.5%
Switching point distance	≥0.5%
Switch point:	8% f.s. up to 100% f.s.
Release point(s)	5% f.s. up to 95% SP
Response time	<3ms
Load resistance	≤0.5KΩ
Repeatability	≤±0.1%
Medium temperature	-4080°C
Environment/storage temperature	-4080°C
Short circuit protection	YES
Reverse polarity protection	YES
Display	LED digital display
Measurement mode	Window/Hysteresis function
Pressure unit	bar,psi
Protection class	IP65

### Wiring diagram





#### Mechanical parameter

Large size digital tube and the display can be inverted by 180°.

The measurement accuracy can reach 0.5% of the full scale.

The 304 stainless steel housing, the housing can be freely rotated by  $330^\circ$ .

Three programmable buttons can quickly select and switch the menus.

Bluetooth transmission, which can be remotely controlled through APP.

Housing material	304 stainless steel
Thread connection	G1/4 external thread
Vibration resistance	20g (92000HZ)
Shock resistance	50g (11ms)
Max.tightening torque housing nut	35Nm
Electrical connection	5-pin,Connector M12 x 1

<