











Model Number

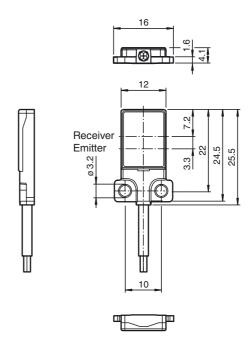
OBR1500-R3F-E1-0,2M-V31-L

Laser retroreflective sensor with 0.2 m fixed cable and M8 plug, 4-pin

Features

- Very flat design for direct mounting without mounting bracket
- DuraBeam Laser Sensors durable and employable like an LED
- Glare protected with polarization filter
- Very bright, highly visible light spot

Dimensions



Electrical connection



Pinout

Wire colors in accordance with EN 60947-5-2



1	BN	(brown
2	WH	(white)
3	BU	(blue)
4	BK	(black)

Technical data

General specifications

Effective detection range 0 ... 1500 mm 60 ... 1500 mm Reflector distance Threshold detection range 1800 mm Reference target H40 reflector LASER LIGHT Light source

Light type modulated visible red light, 680 nm

Polarization filter

Laser nominal ratings

Laser class

LASER LIGHT, DO NOT STARE INTO BEAM

Wave length 680 nm Beam divergence > 5 mrad Pulse length approx. 3 µs Repetition rate approx. 16.6 kHz max. pulse energy 8 nJ Angle deviation approx. 0.5° Object size typ. starts from 1.5 mm

Diameter of the light spot approx. 25 mm at a distance of 1500 mm

Angle of divergence approx. 1 Optical face

Ambient light limit EN 60947-5-2: 30000 Lux

Functional safety related parameters

MTTF_d 800 a Mission Time (T_M) 20 a Diagnostic Coverage (DC) 0 %

Indicators/operating means

Operation indicator LED green, statically lit Power on , short-circuit : LED green

flashing (approx. 4 Hz)

Receiver: LED yellow, lights up when light beam is free, flashes Function indicator when falling short of the stability control; OFF when light beam

Electrical specifications

12 ... 24 V Operating voltage U_B No-load supply current < 10 mA Protection class Ш

Output

Switching type NC contact / light on

Signal output 1 NPN output, short-circuit protected, reverse polarity protected,

open collector Switching voltage max, 30 V DC

Switching current max. 50 mA, resistive load

Voltage drop U_{d} ≤ 1.5 V DC Switching frequency approx. 2 kHz Response time 250 μs

Conformity

Product standard EN 60947-5-2 EN 60825-1:2007 Laser safety

Ambient conditions

Ambient temperature -10 ... 60 °C (14 ... 140 °F) Storage temperature -20 ... 70 °C (-4 ... 158 °F)

Mechanical specifications

16 mm Housing width 25.5 mm Housing height Housing depth 4.1 mm Degree of protection **IP67** Connection 200 mm fixed cable with 4-pin, M8x1 connector Material Housing PC (Polycarbonate) and Stainless steel Optical face **PMMA** Cable PUR approx. 10 g Tightening torque, fastening screws 1 Nm

200 mm

Approvals and certificates

Cable length

UL approval E87056, cULus Recognized, Class 2 Power Source CCC approval CCC approval / marking not required for products rated ≤36 V IEC 60825-1:2007 Complies with 21 CFR 1040.10 and FDA approval 1040.11 except for deviations pursuant to Laser Notice No. 50, dated June 24, 2007

Laserlabel



CLASS 1 LASER PRODUCT

IEC 60825-1: 2007 certified. Complies with 21 CFR 1040.10 and 1040.11 except for deviations pursuant to Laser Notice No. 50. dated June 24, 2007

CLASS 1 LASER PRODUCT

IEC 60825-1: 2007 certified. Complies with 21 CFR 1040.10 and 1040.11 except for deviations pursuant to Laser Notice No. 50, dated June 24, 2007

Accessories

REF-H40

Reflector, rectangular 47.5 mm x 23.5 mm, mounting holes, fixing strap

RFF-H23

Reflector with mounting holes

REF-MH20

Reflector with Micro-structure, rectangular 32 mm x 20 mm, mounting holes

RFF-MH23

Reflector with Micro-structure. rectangular 23 mm x 13.8 mm, diagonal mounting hole

V31-GM-2M-PUR

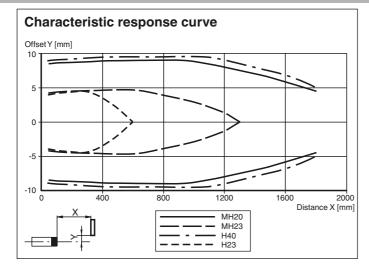
Female cordset single-ended, M8, 4-pin, PUR cable

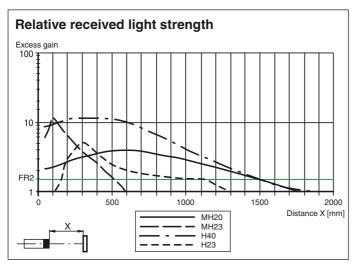
V31-WM-2M-PUR

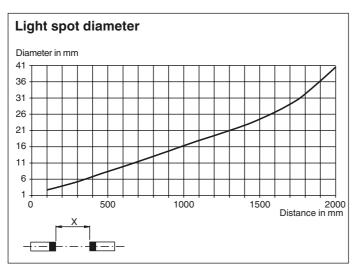
Female cordset single-ended, M8, 4-pin, Female cordset single-ended, M8, 4-pin, PUR cable

Other suitable accessories can be found at www.pepperl-fuchs.com

Date of issue: 2019-10-29 Release date: 2019-10-29 09:50







Laser notice laser class 1

- The irradiation can lead to irritation especially in a dark environment. Do not point at people!
- Maintenance and repairs should only be carried out by authorized service personnel!
- Attach the device so that the warning is clearly visible and readable.
- The warning accompanies the device and should be attached in immediate proximity to the device.
- Caution Use of controls or adjustments or performance of procedures other than those specified herein may result in hazardous radiation
 exposure.