











# **Model Number**

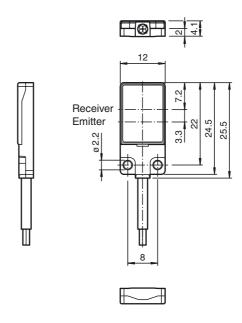
### OBR1500-R2F-E2-L

Laser retroreflective sensor with 2 m fixed cable

## **Features**

- Very flat design for direct mounting without mounting bracket
- DuraBeam Laser Sensors durable and employable like an LED
- Glare protected with polarization filter
- Very bright, highly visible light spot

# **Dimensions**



# **Electrical connection**



### **Technical data**

## General specifications

Effective detection range 0 ... 1500 mm 60 ... 1500 mm Reflector distance Threshold detection range 1800 mm Reference target H40 reflector LASER LIGHT Light source

Light type modulated visible red light, 680 nm

Polarization filter

Laser nominal ratings

Laser class

LASER LIGHT, DO NOT STARE INTO BEAM

680 nm Wave length Beam divergence > 5 mrad Pulse length approx. 3 µs Repetition rate approx. 16.6 kHz max. pulse energy 8 nJ Angle deviation approx. 0.5° Object size typ. starts from 1.5 mm

Diameter of the light spot approx. 25 mm at a distance of 1500 mm

Angle of divergence approx. 1 Optical face

Ambient light limit EN 60947-5-2: 30000 Lux

Functional safety related parameters

MTTF<sub>d</sub> 800 a Mission Time (T<sub>M</sub>) 20 a Diagnostic Coverage (DC) 0 %

Indicators/operating means

Operation indicator LED green, statically lit Power on , short-circuit : LED green

flashing (approx. 4 Hz)

Receiver: LED yellow, lights up when light beam is free, flashes Function indicator when falling short of the stability control; OFF when light beam

**Electrical specifications** 

12 ... 24 V Operating voltage  $U_B$ No-load supply current < 10 mA Ш

Protection class

Output

Switching type NO contact / dark on

Signal output 1 PNP output, short-circuit protected, reverse polarity protected, open collector

Switching voltage max. 30 V DC

Switching current max. 50 mA, resistive load

Voltage drop  $U_{d}$ ≤ 1.5 V DC Switching frequency approx. 2 kHz Response time 250 μs

Conformity

Product standard EN 60947-5-2 EN 60825-1:2007 Laser safety

**Ambient conditions** 

Ambient temperature -10 ... 60 °C (14 ... 140 °F) -20 ... 70 °C (-4 ... 158 °F) Storage temperature

Mechanical specifications

12 mm Housing width Housing height 25.5 mm Housing depth 4.1 mm Degree of protection **IP67** Connection 2 m fixed cable

Material

Housing PC (Polycarbonate) and Stainless steel

Optical face **PMMA** Cable PUR approx. 20 g Tightening torque, fastening screws 0.25 Nm Cable length 2 m

Approvals and certificates

**UL** approval E87056, cULus Recognized, Class 2 Power Source CCC approval CCC approval / marking not required for products rated ≤36 V FDA approval IEC 60825-1:2007 Complies with 21 CFR 1040.10 and 1040.11 except for deviations pursuant to Laser Notice No. 50, dated June 24, 2007

Laserlabel



### CLASS 1 LASER PRODUCT

IEC 60825-1: 2007 certified. Complies with 21 CFR 1040.10 and 1040.11 except for deviations pursuant to Laser Notice No. 50. dated June 24, 2007

# CLASS 1 LASER PRODUCT

IEC 60825-1: 2007 certified. Complies with 21 CFR 1040.10 and 1040.11 except for deviations pursuant to Laser Notice No. 50, dated June 24, 2007

### **Accessories**

### REF-H40

Reflector, rectangular 47.5 mm x 23.5 mm, mounting holes, fixing strap

### RFF-H23

Reflector with mounting holes

## REF-MH20

Reflector with Micro-structure, rectangular 32 mm x 20 mm, mounting holes

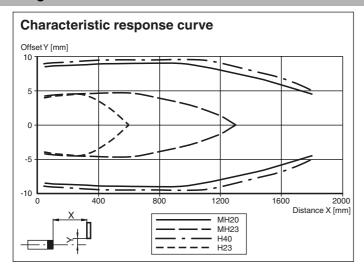
### RFF-MH23

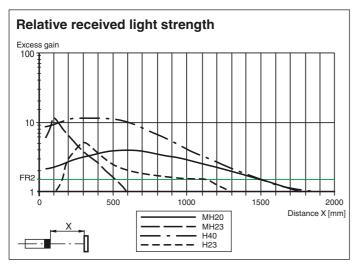
Reflector with Micro-structure, rectangular 23 mm x 13.8 mm, diagonal mounting hole

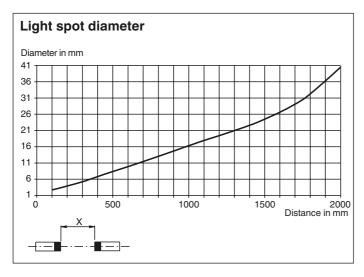
Other suitable accessories can be found at www.pepperl-fuchs.com

Date of issue: 2019-10-29 253566\_eng.xml

# **Curves/Diagrams**







## Laser notice laser class 1

- The irradiation can lead to irritation especially in a dark environment. Do not point at people!
- Maintenance and repairs should only be carried out by authorized service personnel!
- Attach the device so that the warning is clearly visible and readable.
- The warning accompanies the device and should be attached in immediate proximity to the device.
- Caution Use of controls or adjustments or performance of procedures other than those specified herein may result in hazardous radiation
  exposure.