# **Model Number**

#### GLK18-6-S/59/115/161

Retroreflective sensor with 2 m fixed cable

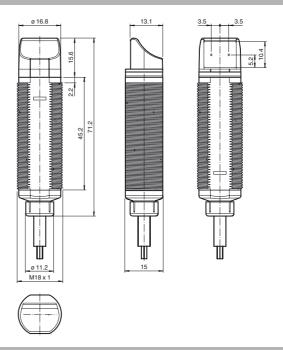
### **Features**

- Efficient Line in a short M18 plastic housing for standard applications
- · Very high detection range
- 4 LEDs indicator for 360° visibility
- Sidelookerversion
- Universal usage at different power supplies

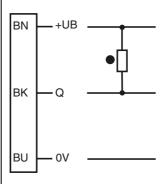
# **Product information**

The GLV/GLK18 series sensors help improve the efficiency of machines and systems. The design of the M18 plastic housing, the connection technology, and sensor properties are highly standardized. Concentrating on the key sensor requirements has produced a robust and reliable product series for DC and AC/DC voltage systems without any overengineering. The mounting set included in the scope of delivery and the optimized potentiometer design ensure fast assembly and easy configuration.

### **Dimensions**

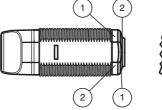


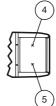
### **Electrical connection**



- O = Light on
- = Dark on

# Indicators/operating means





1	Operating display	green
2	Signal display	yellow
4	Emitter	
5	Receiver	

Technical data				
General specifications				
Effective detection range		0 5.5 m		
Reflector distance		0.05 5.5 m		
Threshold detection range		6.5 m		
Reference target		reflector C110-2		
Light source		LED		
Light type		modulated visible red light , 640 nm		
Polarization filter		no		
Diameter of the light spot		approx. 250 mm at 6.5 m		
Angle of divergence		approx. 2 °		
Optical face		lateral		
Ambient light limit		30000 Lux		
Accessories provided		Mounting aids		
Indicators/operating means				
Operation indicator		LED green, statically lit Power on		
Function indicator		LED yellow: lights up when receiving the light beam; flashes when falling short of the stability control; OFF when light beam is interrupted		
Electrical specifications				
Operating voltage	$U_B$	20 250 V AC/DC		
No-load supply current	I <sub>0</sub>	< 2.5 mA		
Output				
Switching type		dark on		
Signal output		N-channel MOSFET, short circuit protected		
Switching voltage		max. 250 V AC/DC		
Switching current		max. 200 mA		
Voltage drop	$U_d$	≤ 3.5 V AC/DC		
Switching frequency	f	50 Hz		
Response time		≤ 10 ms		
Conformity				
Product standard		EN 60947-5-2		
Ambient conditions				
Ambient temperature		-20 60 °C (-4 140 °F)		
Storage temperature		-40 70 °C (-40 158 °F)		
Mechanical specifications				
Degree of protection		IP67		
Connection		2 m, 3 x 0.34 mm <sup>2</sup> , PVC cable		
Material				
Housing		PC-PBT		
Optical face		PMMA		
Mass		approx. 100 g		
Compliance with standards and directives				
Standard conformity		LII 500		
Standards		UL 508		
Approvals and certificates				
EAC conformity		TR CU 020/2011 TR CU 004/2011		
Protection class		II, rated insulation voltage $\leq$ 250 V AC with pollution degree 1-2 according to IEC 60664-1		
UL approval		cULus Listed, Type 1 enclosure For overcurrent protection, install a fuse with a rated current of max. 3 A 250 V AC/DC		
CCC approval		Certified by China Compulsory Certification (CCC)		

# Accessories

# CPZ18B03

Mounting Bracket with swivel nut

#### **BF 18**

Mounting flange, 18 mm

#### BF 18-F

Plastic mounting adapter, 18 mm

### BF 5-30

Universal mounting bracket for cylindrical sensors with a diameter of 5 ... 30 mm

Other suitable accessories can be found at www.pepperl-fuchs.com

**FPEPPERL+FUCHS** 

# **Curves/Diagrams**

