











# **Model Number**

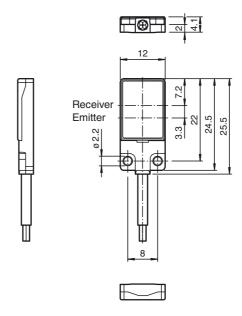
# OBT30-R2F-E2-0,2M-V31-L

Laser triangulation sensor with background suppression with 0.2 m fixed cable and M8 plug, 4-pin

### **Features**

- Very flat design for direct mounting without mounting bracket
- DuraBeam Laser Sensors durable and employable like an LED
- Small parts detection from 0.05 mm
- Highly visible light spot, even on dark materials
- Extremely small light spot for very high switching point accuracy
- Precision object detection, almost irrespective of the color

### **Dimensions**



# **Electrical connection**



## **Pinout**

Wire colors in accordance with EN 60947-5-2



1	BN	(brown
2	WH	(white)
3	BU	(blue)
4	ВК	(black)

Release date: 2019-10-30 03:48 Date of issue: 2019-10-30 263389\_eng.xml



#### **Technical data** General specifications Detection range 3 ... 30 mm standard white, 100 mm x 100 mm Reference target LASER LIGHT Light source Light type modulated visible red light, 680 nm Laser nominal ratings Note LASER LIGHT, DO NOT STARE INTO BEAM Laser class 680 nm Wave length Beam divergence > 5 mrad approx. 3 us Pulse length approx. 16.6 kHz Repetition rate max. pulse energy 8 nJ Black/White difference (6 %/90 %) < 20 % at 30 mm Angle deviation approx. 0.5 typ. starts from 0.05 mm @ 20 mm Object size Diameter of the light spot approx. 1 mm at a distance of 30 mm Angle of divergence approx. 1 Optical face EN 60947-5-2: 25000 Lux Ambient light limit Functional safety related parameters $MTTF_d$ 800 a Mission Time (T<sub>M</sub>) 20 a Diagnostic Coverage (DC) 0 % Indicators/operating means LED green, statically lit Power on , short-circuit : LED green Operation indicator flashing (approx. 4 Hz) Function indicator LED yellow ON: lights when object is detected **Electrical specifications** Operating voltage $U_{B}$ 12 ... 24 V No-load supply current < 10 mA Protection class Ш Output Switching type NO contact / light on Signal output 1 PNP output, short-circuit protected, reverse polarity protected, open collector max. 30 V DC Switching voltage Switching current max. 50 mA, resistive load ≤ 1.5 V DC Voltage drop $U_d$ Switching frequency approx. 2 kHz Response time 250 μs Conformity EN 60947-5-2 Product standard EN 60825-1:2007 Laser safety Ambient conditions -10 ... 60 °C (14 ... 140 °F) Ambient temperature Storage temperature -20 ... 70 °C (-4 ... 158 °F) **Mechanical specifications** Housing width 12 mm Housing height 25.5 mm Housing depth 4.1 mm Degree of protection IP67 Connection 200 mm fixed cable with 4-pin, M8x1 connector Material Housing PC (Polycarbonate) and Stainless steel Optical face **PMMA** Cable PUR Mass approx. 10 d Tightening torque, fastening screws 0.25 Nm Cable length 200 mm Approvals and certificates **UL** approval E87056, cULus Recognized, Class 2 Power Source CCC approva CCC approval / marking not required for products rated ≤36 V IEC 60825-1:2007 Complies with 21 CFR 1040.10 and FDA approval 1040.11 except for deviations pursuant to Laser Notice No. 50, dated June 24, 2007

### Laserlabel



# CLASS 1 LASER PRODUCT

IEC 60825-1: 2007 certified. Complies with 21 CFR 1040.10 and 1040.11 except for deviations pursuant to Laser Notice No. 50. dated June 24, 2007

# CLASS 1 LASER PRODUCT

IEC 60825-1: 2007 certified. Complies with 21 CFR 1040.10 and 1040.11 except for deviations pursuant to Laser Notice No. 50, dated June 24, 2007

### **Accessories**

### V31-GM-2M-PUR

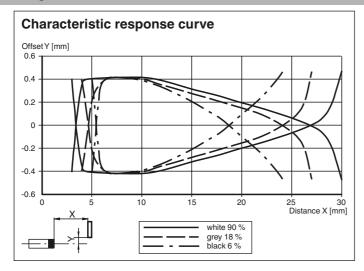
Female cordset single-ended, M8, 4-pin, PUR cable

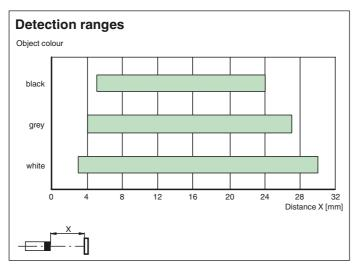
# V31-WM-2M-PUR

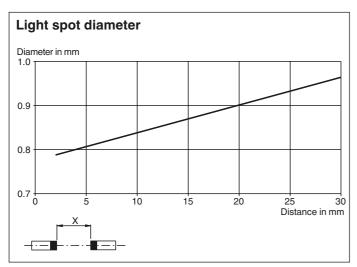
Female cordset single-ended, M8, 4-pin, PUR cable

Other suitable accessories can be found at www.pepperl-fuchs.com

# **Curves/Diagrams**







# Laser notice laser class 1

- The irradiation can lead to irritation especially in a dark environment. Do not point at people!
- Maintenance and repairs should only be carried out by authorized service personnel!
- Attach the device so that the warning is clearly visible and readable.
- The warning accompanies the device and should be attached in immediate proximity to the device.
- Caution Use of controls or adjustments or performance of procedures other than those specified herein may result in hazardous radiation
  exposure.