



LIGHT CURTAINS TYPE 2 ACCORDING TO IEC 61496-1 AND 2

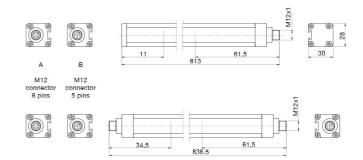
- Compact housing (28 x 30 mm) and no dead zone on cap side
- Resolution 30, 40, 50, 90 mm for hand protection and presence control and 2, 3, 4 beams for body protection/access control
- Controlled distance up to: 3, 4,10, 12 m
- Base, Standard versions and Master, Slave version to connect up to 3 sets in cascade configuration
- Selectable Automatic/Manual Restart and EDM integrated functions (Standard models)
- Selectable controlled distance
- IP69K protection models (LS2_K) and models with integrated heating system to reach -25°C operating temperature (LS2_H)
- Standard M12 da 5 and 8 poles connectors







Indicative image



Detection properties

Nominal sensing distance ≤ 12m

Resolution 90mm

controlled height 760mm

number of rays 10

Effective Aperture Angle ±5°

Application

Function Principle

Emitter + Receiver (final slave model)

Safety parameters

| Туре | 2 |
|-------|----------|
| SIL | 1 |
| SILCL | 1 |
| PL | С |
| PFHd | 2,50E-08 |
| Dcavg | 93,50% |
| MTTFd | 100 |
| CFF | 80% |

Outputs

| Output type | 2 x PNP-N0 (OSSD safety output) |
|----------------------------------|---|
| Response time | 5ms |
| Response Time (Master + Slave) | T=[0,1104*(Tslave+Tmaster)+1,1044]*2 |
| Response Time (Master + 2 Slave) | T=[0,1104*(Tslave1+Tslave2+Tmaster)+1,3228]*2 |

Electrical data

| Operating Voltage | 19,2 28,8 Vcc | |
|---|--------------------------|--|
| Load current | ≤ 400mA | |
| Time delay before availability | 2s | |
| Interference to external light | according to IEC 61496-2 | |
| Power Consumption - Receiver | 2W (no load) | |
| Power Consumption - Emitter | 1W | |
| Equivalent Resistive Load | ≥ 60 Ω | |
| Capacitive Load | ≥ 0,82 µF | |
| Cabel Length (Power Supply/Output) | ≤100m | |
| Cable Length for Master Slave Interconnections | ≤ 50m | |

Mechanical data

| Dimensions | 28mm (front) x 30mm | |
|-----------------------|--|--|
| Connections | M12-5 poles (emitter) M12-5 poles (receiver) | |
| Operating temperature | -10°C ÷ +55°C (no condensation) | |
| Storage temperature | -25°C ÷ +70°C (no condensation) | |
| humidity | 95% (no condensation) | |

Test/Approvals

| Approvals | CE, cULus, TÜV |
|-----------------------|-----------------------------------|
| EMC compatibility | According to 2014/30/EU Directive |
| Shocks and vibrations | according to IEC 61496-1 |
| Degree of protection | IP65, IP67 |

Accessories

Supplied Accessories ST 204 4S

Generical Data


Dimensions 28mm (front) x 30mm

Operating Temperature $-10^{\circ}\text{C} \div +55^{\circ}\text{C}$ (no condensation)

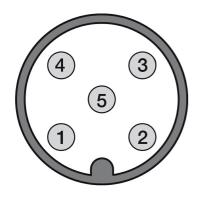
Humidity 95% (no condensation)

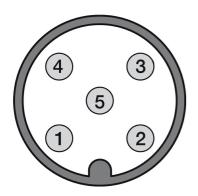
Mechanical Protection IP65, IP67

ELECTRICAL DIAGRAMS OF THE CONNECTIONS



CONNECTOR





Datasensing S.r.I.

Strada S.Caterina, 235 41122 Modena (MO) Tel. 059 420411 Fax 059 253973 E-mail info@datasensing.com

date of printing

29/04/2022 16:51:38